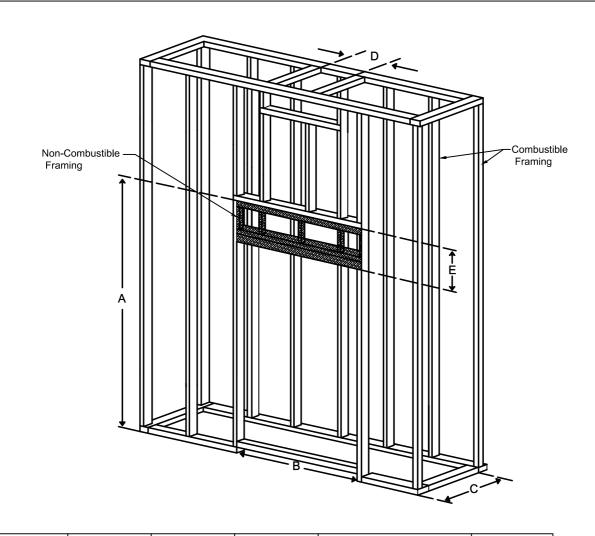
Framing Information: 31H Front (75x65H)



Framing Dimensions



Model	А	В	С	D	E
31H Front	92 %6"	38 ¹³ / ₁₆ "	19 %"	Refer to Vent Manufacturer's Firestop Dimensions	13 ¾"

Note: 1. Drawings are not to Scale

2. All dimensions in inches

3. No weight can be transferred to the fireplace. ALL FRAMING MUST BE SELF-SUPPORTED.

Page 1 of 3

Framing Information: 31H Front (75x65H) YOUR LIFE. YOUR FIRE Framing Details Heat Release 5/8" Type X 5/8" Type X Drywall on Drywall on Framing Exterior Framing Exterior Combustible Framing Non-Combustible Framing 2" min 2" min <u>min</u> Elevation View Section View Air Intake (required for double glass only)

<u>2" min</u>

Note: 1. Drawings are not to Scale

<u>2" min</u>

2. All dimensions in inches

3. No weight can be transferred to the fireplace. ALL FRAMING MUST BE SELF-SUPPORTED.

Top View

Page 2 of 3

The valve can be moved

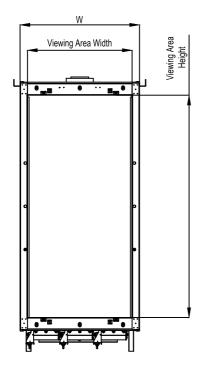
36" from the center of the fireplace in any

direction

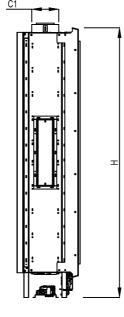
Framing Information: 31H Front (75x65H)



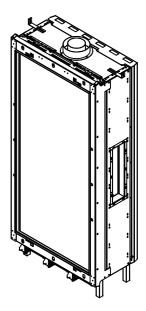
Fireplace Dimensions

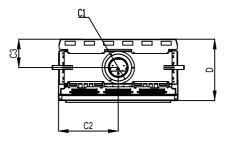


Front View



Side View





Top View

Model	(H) Height	(W) Width	(D) Depth	C1	C2	C3	Viewing Area	
							Front	Side
31H Front	78 %"	34 ¹³ / ₁₆ "	17 %"	7 %"	17 ⁶ ⁄ ₁₆ "	8 1/4"	30 %" W X 64 ¹⁵ / ₁₆ " H	_

Note: 1. Drawings are not to Scale

2. All dimensions in inches